

# Laser Diode Controller - 1500 mA, 14 Volt Laser Output 28 Watt Thermoelectric Temperature Controller



# 1.5 Amp, 14 Volt Laser Diode Driver 28 Watt TEC Controller

- o Laser Current to 1500 mA, Voltage up to 14 V
- o Bipolar Temperature Controller up to 28 W
- o Optimized for Butterfly 1064nm, 915nm, 940nm, and 980nm Pump Laser Diodes
- o CW Mode and Integrated Quasi-CW Pulse Generator; Pulse Widths from 30µs to CW
- o 2µs Pulse Rise Time
- o Full Complement of Protection Features









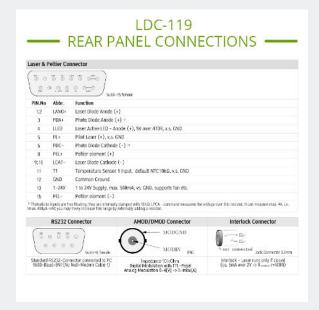


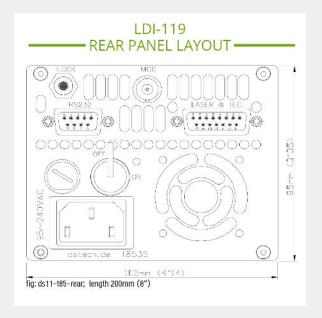
# **LDC-119 Butterfly Laser Diode Controller**

The model LDC-119 is an affordable laser diode controller that provides precision current and bipolar temperature control to your laser diode. These units offer a 1500 mA low noise laser diode bias current source with a 28 watt TEC temperature controller. Both functions are integrated into a simple to operate benchtop instrument.

# **Internal Function Generator & QCW Pulse Modes**

In addition to CW (continuous wave) mode of operation, the LDC-691 laser diode controller offers flexible modulation capabilities and a QCW mode. The rear panel of the controller has a BNC input for an analog or TTL digital modulation input with a 10 k $\Omega$  input impedance. The controller has an internal function generator which can be used to set the quasi-CW pulses. In QCW mode, the user can also set the 100 $\mu$ s to CW pulses from a remote TTL signal source.









# **Bipolar Temperature Controller Features**

The full PID loop provides millidegree temperature stability, and can quickly stabilize high heat loads to the temperature set-point to reduce the risk of damage to your laser. User adjustable upper and lower temperature limits protect the laser diode and the Peltier device. Additionally, TEC output current limits are user-configured to protect the Peltier device from over-drive damage.

#### **Laser Diode Protection Features**

These units offer the best laser diode protection available to ensure that your device is protected at all times. Soft-start current, current and temperature limits, and a fast shut-down sequence protect your device at all times. Transient filters and AC line filters protect the laser and controller against brown-out or black-out power conditions. The precision TEC controller operates a full P.I.D. control loop for fast and efficient thermal stabilization. The back-panel safety interlock connector and key-switch ensure that the laser diode current is not switched on until the user has determined it is safe to do so.









# **LDC-119 Butterfly Pump Laser Diode Controller Specifications**

#### LASER DIODE CURRENT SOURCE

- Output Current Range: 0.00 1500.00 mA
- Compliance Voltage Range: 14.00 Volts
- Current Noise & Ripple (rms):  $< \pm 0.5\%$  of Full Scale Current
- Current Setpoint Resolution: 300 μA
- Current Setpoint Accuracy: ± 0.5%
- Current Stability (4 hours): ≤ 150 ppm (@ full scale)
- Current Limit Setpoint Accuracy: ± 2%
- Photodiode Current Measurement Accuracy: ± 0.5%
- Photodiode Current Measurement Range: 0.00 700 μA

#### **INTEGRATED LASER DIODE PROTECTION FEATURES**

- User Programmable Soft-Start Current Ramp to Setpoint (300ms Default)
- User-Set Laser Diode and TEC Current Limits
- User-Set Temperature Limits (Upper and Lower)
- · Open Circuit Detection
- Output Short Circuit when Laser Diode Current Turned OFF
- ESD and Power Surge Clamp, AC Line Filter
- Reverse Voltage Transient Clamp
- Factory Pre-Set Default Upper Temperature Limit: 35°C
- Rear Panel Keylock Switch and Safety Interlock

#### **TEC TEMPERATURE CONTROLLER**

- TEC Output Power Total: 28 Watts
- TEC Output Current Range (bipolar): ± 2.00 Amps
- TEC Output Voltage Range (bipolar): ± 14.00 Volts
- Temperature Sensor Inputs: 10 kΩ Thermistor, NTC, PT100, PT1000
- TEC Control Loop Algorithm: Full P.I.D.
- P.I.D. Variables: User Adjustable to Optimize Temp. Settling Speed
- TEC Setpoint Resolution: 0.01°C
- TEC Output Stability: ± 0.01°C (subject to ambient temp. stability)
- Temperature Range: -25°C to 150°C
- Factory Set Default Lower Temperature Limit: 5°C
- Factory Set Default Upper Temperature Limit: 35°C







# **LDC-119 Butterfly Pump Laser Diode Controller Specifications**

#### **MODULATION & QCW PULSE MODE**

- QCW Pulse Width Rise and Fall Time: 2 µs
- Pulse Time Base Accuracy: ± 1.0%
- QCW Mode 1: User Adjustable Pulse Width and Repetition Rate using Internal Pulse Generator
- QCW Mode 2: External Trigger to Internal Pulse Generator: Rising Edge Triggered QCW Pulse with Internally Adjusted Pulse Width
- Modulation Input: BNC, Digital (TTL) or Analog, 10kΩ Impedance
- Modulation Input Voltage Range: 0 ~ 4 Volts
- Analog Modulation Bandwidth: 1 Hz 20 kHz

#### **AUXILIARY FUNCTIONS**

- Temperature Sensor Input: 10kΩ NTC Thermistor
- External Fan Control Circuit, 1 24V, 500mA (max)
- · Laser-On External LED Indicator: 5mA Output
- Pilot Laser Anode, vs. Ground: (5V, 150 mA)
- Photodiode Input (Anode and Cathode)

#### **USER INTERFACE AND CONNECTORS**

- Front Panel: Alphanumeric LCD
- RS232 Standard
- USB Optional: \$95.00 (Option SVC-USB)
- LabView Drivers Included
- Laser and Peltier Connector: SubD-15, Female
- RS232 Connector: SubD-9, Female
- Safety Interlock: Jack Connector, Stereo 3.5mm

#### **DIMENSIONS AND POWER INPUT**

- Universal 110V ~ 240 VAC Input
- Dimensions: 85 mm x 105 mm x 200 mm

#### **RECOMMENDED ACCESSORIES**

- kab-39 Unterminated Connecting Cable -orkab-231 Terminated Connecting Cable
- · acc-417 USB-RS232 Converter






#### **Product Sales and Service**

Orders for this product are fulfilled by LaserDiodeControl.com, part of the Laser Lab Source group. It is manufactured for Laser Lab Source by OsTech, GmbH.

# **Product Warranty**

This product is sold with a full one-year warranty. It is warrantied to be free from defects in material and/or workmanship for a period of one year from the date of shipment.



Laser Lab Source 670 S. Ferguson St., Suite 3 Bozeman, MT 59718 USA 800-887-5065 LaserLabSource.com

Ostech, GmBH Plauener Str. 163-165 • Haus i • 13053 Berlin